Fire Hoses

Basic tactics and handling





Benjamin Skorday – Berlin Fire and Rescue Department



Which Kind of hoses do you use?



Attack hoses and supply hoses









- From the pump to the nozzle
- From the Distributor to the nozzle

- From the drafting site to the pump
- From the hydrant to the pump
- From the pump to the distributor

Material and differences



Woven hoses

Rubber hoses

Hard suction hoses





Types of hoses



Storz coupling

B - Hose

25mm

Diameter




42mm

25mm

B - Hose

75mm


Lenght



75mm

Laying the hose









Roll out Hose Car

Hose on the distributor

Laying the hose







Hose cage


Fast attack hose package

Nozzles





Fog nozzle



Smooth – Bore nozzle



3rd hand





Ball valve















Distributor













Hose handling & nozzle work









1 firefighter

2 firefighters

3 firefighters or 2 with a 3'rd Hand







Narrow stream



Protecting stream

Wide stream



Let the water do it's work!!

Hose management





Danger of tangling



Perfect Hose management



Use the gravity











Pull the hose trough a window

Half hitch & Clove hitch

Secure the hose

Webbing or clove hitch

Helping Hand

Webbing





- Watch your step
- Don't run walk fast and safe
- Wear your personal protective equipment – PPE
- Watch out for each other

Where is it safe?









Thank you very much for your attention!

&

See you at the practical training!